# Sewing for the Apparel Industry: An In-Depth Guide

The apparel industry is a vast and complex one, and sewing is an essential part of the process of creating garments. Whether you're a beginner or an experienced sewer, it's important to have a strong foundation in the basics of sewing before you can start working on more complex projects.



### Sewing for the Apparel Industry (2-downloads): Sewing for the Apparel \_p2 (Fashion Series) by Debbie Hartsog

★★★★★ 4.5 out of 5
Language : English
File size : 118852 KB
Screen Reader : Supported
Print length : 592 pages
X-Ray for textbooks: Enabled



This guide will cover everything you need to know about sewing for the apparel industry, from choosing the right fabrics and needles to mastering different sewing techniques. We'll also provide some tips and resources to help you get started.

### **Choosing the Right Fabrics**

The first step in sewing for the apparel industry is choosing the right fabrics. The type of fabric you choose will depend on the garment you're making, the desired look and feel, and the level of durability you need.

Some of the most common fabrics used in the apparel industry include:

- Cotton: A natural fiber that is soft, comfortable, and breathable. It's a good choice for garments that will be worn close to the skin, such as tshirts and underwear.
- Polyester: A synthetic fiber that is strong, wrinkle-resistant, and moisture-wicking. It's a good choice for garments that need to be durable, such as sportswear and outdoor gear.
- Nylon: A synthetic fiber that is strong, lightweight, and elastic. It's a good choice for garments that need to be stretchy, such as swimwear and athletic wear.
- Silk: A natural fiber that is luxurious, soft, and breathable. It's a good choice for special occasion garments, such as evening gowns and wedding dresses.
- Wool: A natural fiber that is warm, durable, and wrinkle-resistant. It's a good choice for garments that will be worn in cold weather, such as coats and sweaters.

### **Choosing the Right Needles**

Once you've chosen your fabric, you need to choose the right needle. The type of needle you use will depend on the fabric you're using, the stitch you're using, and the desired look and feel.

Some of the most common types of needles used in the apparel industry include:

- Universal needles: These needles are designed for general sewing and can be used with a variety of fabrics. They're a good choice for beginners.
- Ballpoint needles: These needles have a rounded tip that helps to prevent snagging and puckering. They're a good choice for sewing on delicate fabrics, such as silk and chiffon.
- Stretch needles: These needles have a slightly curved tip that helps to prevent skipped stitches and puckering when sewing on stretchy fabrics, such as knits and spandex.
- Heavy-duty needles: These needles are designed for sewing on thick fabrics, such as denim and canvas. They have a sharp point that can easily penetrate the fabric.

#### **Mastering Different Sewing Techniques**

Once you've chosen the right fabrics and needles, it's time to start sewing!

There are a variety of different sewing techniques that you can use to create garments, and the best technique will depend on the garment you're making and the desired look and feel.

Some of the most common sewing techniques used in the apparel industry include:

- Plain stitching: This is the most basic sewing stitch and is used to create a straight line of stitching. It's a good choice for seams, hems, and darts.
- Zigzag stitching: This stitch creates a zigzag pattern and is used to finish edges and prevent fraying. It's also a good choice for decorative

stitching.

- Overlock stitching: This stitch creates a serged edge and is used to finish seams and prevent fraying. It's a good choice for garments that will be washed and worn frequently.
- Blind hemming: This stitch creates a hem that is invisible from the right side of the fabric. It's a good choice for hemming skirts, pants, and dresses.
- Buttonholes: Buttonholes are used to create holes in fabric for buttons. There are a variety of different ways to make buttonholes, and the best method will depend on the fabric you're using and the desired look and feel.

#### **Tips for Getting Started**

If you're new to sewing, here are a few tips to help you get started:


- Take a sewing class. This is a great way to learn the basics of sewing and get some hands-on experience.
- Start with a simple project. Don't try to tackle a complex garment right away. Start with a simple project, such as a pillowcase or a tote bag, to get the hang of it.
- Practice makes perfect. The more you sew, the better you'll become at
   it. So don't be afraid to make mistakes and keep practicing.

#### Resources

Here are some helpful resources for sewing for the apparel industry:

- Sewing for the Apparel Industry: A Step-by-Step Guide: https://www.amazon.com/Sewing-Apparel-Industry-Step-Step/dp/1579903738
- Apparel Production Handbook: https://www.amazon.com/Apparel-Production-Handbook-Hwei-Huang/dp/1563676555
- The Apparel Industry: A Global Perspective:
   https://www.amazon.com/Apparel-Industry-Global-Perspective-Gary/dp/0205175515
- The Fashion Design Manual: https://www.amazon.com/Fashion-Design-Manual-Second-Edition/dp/0321793630
- The Clothing Construction Bible: https://www.amazon.com/Clothing-Construction-Bible-Complete-Instruction/dp/1563675664


Sewing for the apparel industry is a rewarding and challenging career. With the right skills and knowledge, you can create beautiful and functional garments that people will love to wear.



## Sewing for the Apparel Industry (2-downloads): Sewing for the Apparel \_p2 (Fashion Series) by Debbie Hartsog


★★★★ 4.5 out of 5
Language : English
File size : 118852 KB
Screen Reader : Supported
Print length : 592 pages
X-Ray for textbooks: Enabled





# The Legacy and Impact of Darth Vader: A Look Ahead to Legacy End Darth Vader 2024

: The Enduring Legacy of Darth Vader Since his first appearance in Star Wars: A New Hope in 1977, Darth Vader has become one of the most...



### **Beethoven's Early Chamber Music: A Listening Guide**

Ludwig van Beethoven's early chamber music, composed during the late 18th and early 19th centuries, showcases the composer's genius and his mastery of the genre....